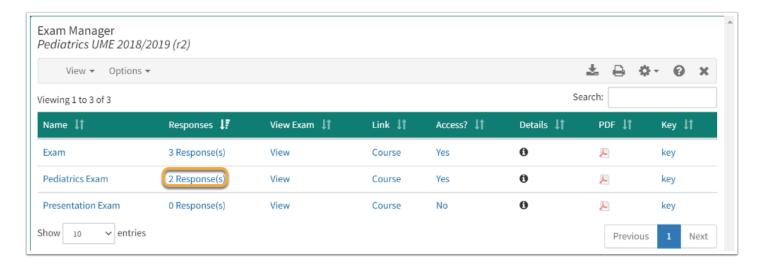
Manage Exams: QR (Question/Response) Report

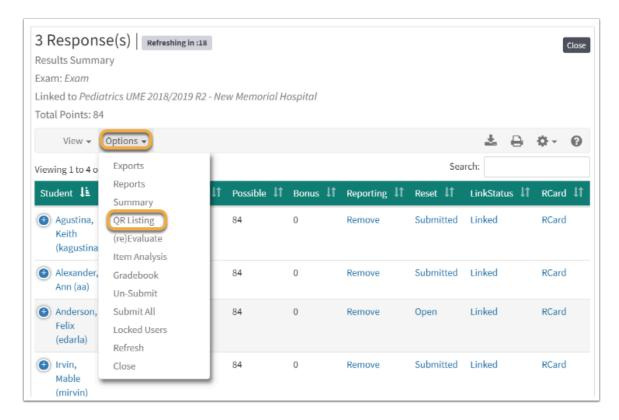
QR Report Access

The QR report option provides Administrators the ability to view all multiple choice questions and their available response in a tabular formatted report

Path: Courses > [Course Screen] > Exams > Manage Exams > Response(s)

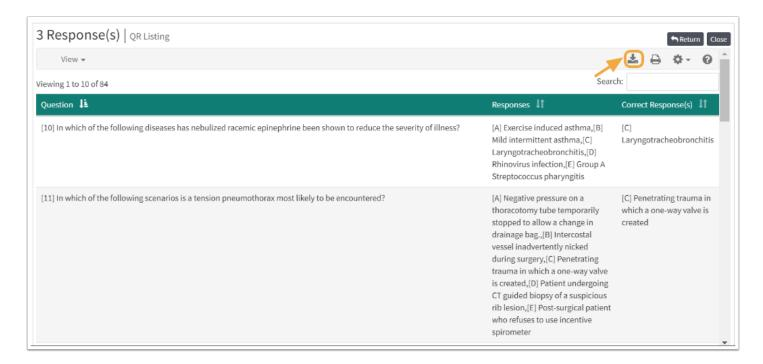


On the Results Summary screen to view the **QR Listing** Report click **Options** and select **QR Listing**.



Leo User Guide

The QR Listing report provides you with an overview of the selected Exams questions and responses. To download the Question and Response Listing Report to a .csv file, please click on the download button in the top right hand corner of your screen.



Only Multiple Choice responses will be displayed. Other response types must be reviewed manually